AI CLUSTERING TECHNIQUES: A NEW APPROACH IN HORIZONTAL FRAGMENTATION OF CLASSES WITH COMPLEX ATTRIBUTES AND METHODS IN OBJECT ORIENTED DATABASES

by Adrian Darabant, Alina Câmpan, Grigor Moldovan, Horea Grebla

Abstract. Horizontal fragmentation plays an important role in the design phase of Distributed Databases. Complex class relationships: *associations, aggregations* and *complex methods,* require fragmentation algorithms to take into account the new problem dimensions induced by these features of the object oriented models. We propose in this paper a new method for horizontal partitioning of classes with complex attributes and methods, using AI clustering techniques. We provide quality and performance evaluations using a partition evaluator function and we prove that fragmentation methods handling complex interclass links produce better results than those ignoring these aspects.

1. Introduction

As opposed to centralized databases where the design phase handles only logical and physical data modeling, the design process in Distributed Object Oriented Databases involves as well data partitioning and allocation to the nodes of the system. Horizontal fragmentation, in Object Oriented Database Systems, distributes class instances into fragments. Each object has the same structure and a different state or content. Thus, a horizontal fragment of a class contains a subset of the whole class extension. Horizontal fragmentation is usually subdivided in primary and derived fragmentation. Many of the existing Object Oriented (OO) fragmentation approaches are usually inspired from the relational fragmentation techniques. While this proves to be a good starting point for approaching the fragmentation problem, there is definitely a limit in applying these techniques to data models featuring all the complex characteristics of a real OO model. The OO model is inherently more complex than the relational model. Inheritance, polymorphism, class aggregation and association all induce complex relations between classes in an object oriented database. In order to cope with the increased complexity of the OO model, one can divide class features as follows: simple attributes -attributes with scalar types; *complex attributes* – attributes with complex types (other classes), sets, bags, etc. as their domain; *simple methods* – methods accessing only local class

simple attributes; *complex methods* - methods that return or refer instances of other classes. In this paper we approach the horizontal fragmentation problem of classes with complex attributes and methods. We rely on AI clustering as an alternative to the current state of the art fragmentation techniques derived from the relational approaches.

1.1.Related Work

Fragmentation methods for OODB environments, or flat data models have been generally considered in Karlapalem [2], Ezeife [3], Karlapalem [4, 5]. Ravat [6] uses the Bond Energy Algorithm (BEA) for vertical and horizontal fragmentation. Ezeife [7] presents a set of algorithms for horizontally fragmenting models with simple attributes/methods and complex attributes/methods. She is using the algorithm developed in Ozsu [8]. Bellatreche et al. [9] propose a method that emphasizes the role of queries in the horizontal fragmentation. We have already discussed an alternative AI clustering fragmentation method for OO models with simple attributes and simple methods in [12].

1.2.Contributions

We propose a new technique for horizontal fragmentation in objectoriented databases with complex attributes and methods. Fragmentation in complex OO hierarchies is usually performed in two steps: primary fragmentation and derived fragmentation. Primary fragmentation groups class instances according to a set of class conditions [12] imposed on their simple attributes. Derived fragmentation takes into account the class relationships (aggregation, association, complex methods). It groups instances of a class in fragments according to the fragmentation of the related classes. There are generally two approaches in derived fragmentation: left order derived fragmentation (parent first) and right order derived fragmentation (child first). They differ in the order in which two related classes are fragmented. In the left order derived fragmentation, the referring class is fragmented first and determines a partitioning of the instance set of the referred class. In the right order derived fragmentation, the referred class is fragmented first and determines the partitioning of the instances of the referring class. We propose an algorithm that unifies the two fragmentation steps: *primary* and *derived* into a single step. Both class conditions and class relationships are modeled together in a vector space. Each object is represented as a vector and we use the k-means clustering algorithm for separating clusters (fragments) of objects.

The paper is organized as follows. The next section of this work presents the object data model and the constructs used in defining the object database and expressing queries. Section 3 introduces the vector space model we use to compare objects, methods for constructing the object characteristic vectors and similarity metrics over this vector space. Section 4 presents our fragmentation algorithm. In section 5 we present a complete fragmentation example over a class hierarchy and we evaluate the quality of our fragmentation scheme by using a variant of the Partition Evaluator [12].

2. Data model

We use an object-oriented model with the basic features described in the literature [8,11]. Object-oriented databases represent data entities as objects supporting features like inheritance, encapsulation, polymorphism, etc. Objects with common attributes and methods are grouped into classes. A class is an ordered tuple C=(K,A,M,I), where A is the set of object attributes, M is the set of methods, K is the class identifier and I is the set of instances of class C. Every object in the database is uniquely identified by an OID. Each class can be seen in turn as a class object. Class objects are grouped together in metaclasses. This allows us to consider classes as being instances of higher-level classes that describe the database schema. This way the database schema is self-describing.

Classes are organized in an inheritance hierarchy, in which a subclass is a specialization of its superclass. Although we deal here, for simplicity, only with simple inheritance, moving to multiple inheritance would not affect the fragmentation algorithm in any way, as long as the inheritance conflicts are dealt with into the data model. An OODB is a set of classes from an inheritance hierarchy, with all their instances. There is a special class Root that is the ancestor of all classes in the database. Thus, in our model, the inheritance graph is a tree.

An *entry point* into a database is a metaclass instance bound to a known variable in the system. An entry point allows navigation from it to all classes and class instances of its sub-tree (including itself). There are usually more entry points in an OODB.

Given a *complex* hierarchy *H*, a *path expression P* is defined as $C_{1.A_{1.}}$...*A_n*, n. 1 where: C_{1} is an entry point in *H*, A_{1} is an attribute of class C_{1} , A_{i} is an attribute of class C_{i} in *H* such that C_{i} is the domain of attribute A_{i-1} of class $C_{i-1}(1. i . n)$. In the general case, A_{i} can be a method call. If i<n, then A_{i} must return a single complex type value (an object).

As presented in [12], a *query* is a tuple with the following structure q=(Target class, Range source, Qualification clause), where:

• *Target class* -- (query operand) specifies the root of the class hierarchy over which the query returns its object instances.

• *Range source* -- a path expression starting from an entry point and specifying the source class hierarchy.

• *Qualification clause* -- logical expression over the class attributes and/or class methods, in conjunctive normal form. The logical expression is constructed using atomic predicates: *path_expression* \check{c} *value* where $\check{c} \{<,>,..,=,, in, ...,\}$.

3. Vector space modeling

3.1.Primary Fragmentation Modeling

We denote by $Q = \{q_1, ..., q_t\}$ the set of all queries in respect to which we want to perform the fragmentation. Let $Pred = \{p_1, ..., p_q\}$ be the set of all atomic predicates Q is defined on. Let $Pred(C) = \{p \ Pred | p \ impose a condition to an attribute of class <math>C$ or to an attribute of its parent $\}$. Given the predicate $p \ C_{1}.A_{1}...A_{n} \ \check{c} \ value, p \ Pred(C_{n})$, if class C_{i} is the complex domain of A_{i-1} , i=2..., and A_{n} has a complex type or simple type.

Given two classes C and C', where C' is subclass of C, Pred(C') Pred(C). Thus the set of predicates for class C' comprises all the predicates directly imposed on attributes of C' and the predicates defined on attributes of its parent class C and inherited from it [12].

We construct the object-condition matrix for class *C*, $OCM(C) = \{a_{ij}, 1, i . |Inst(C)|, 1, j . |Pred(C)|\}$, where $Inst(C) = \{O_1, ..., O_m\}$ is the set of all instances of class *C*, $Pred(C) = \{p_1, ..., p_n\}$:

(1)

Each line *i* in OCM(C) is the object-condition vector of O_i , where O_i Inst(C). We obtain from

OCM(C) the characteristic vectors for all instances of *C*. The characteristic vector for object O_i is $w_i = (w_{i1}, w_{i2}, ..., w_{in})$, where each w_{ij} is the ratio between the number of objects in *C* respecting the predicate $p_j Pred(C)$ in the same way as O_i and the number of objects in *C*. We denote the characteristic vector matrix as CVM(C) [12].

3.2. Attribute Induced Derived Fragmentation Modeling

We have captured so far all characteristics of simple attributes and methods. We need to express the class relationships in our vector space model. We first model the aggregation and association relations. Given two classes Co (owner) and C_M (member), where C_M is the domain of an attribute of Co, a path expression traversing this link navigates from instances of Co to one or more instances of C_M . In the case of left derived fragmentation Co will be fragmented first, followed by C_M . In the right derived fragmentation variant the order in which the two classes are fragmented is reversed. Each of the two strategies is suitable for different query evaluation strategies. For example, in reverse traversal query evaluation strategy, the right derived fragmentation variant gives the best results. We assume here, for space reasons, that right derived fragmentation method is used. However, both: the algorithm and the vector space model remain the same when considering left derived fragmentation order.

Thus, in right derived fragmentation method, when fragmenting Co we should take in account the fragmentation of C_M [13]. We want to place in the same fragment of Co objects aggregating instances from a fragment of C_M . Objects of a fragment of Co should aggregate as much as possible objects from the same fragment of C_M .

Let $\{F_1, ..., F_n\}$ be the fragments of *C*_M. We denote by $Agg(O_i, F_j) = \{O_m \mid O_m \quad F_j, O_i \text{ references } O_m \}$. Given the set of fragments for *C*_M, we define the *attribute-link induced object-condition vectors for derived fragmentation* as *adi* = (*adi1, adi2, ..., adin*), where each vector component is expressed by the following formula:

$$ad_{ij} = \operatorname{sgn}\left[Agg(O_i, F_j)\right], \quad j = \overline{1, n}$$
(2)

For an object O_i Inst(Co) and a fragment F_j of CM, ad_{ij} is 1 if O_i is linked to at least one object of F_j and is 0 otherwise.

Given the set of fragments for C_M , we define the *attribute-link induced* characteristic vectors for derived fragmentation as wadi = (wadi1, wadi2, ..., wadin), where each vector component is expressed by the following formula:

$$wad_{y} = \frac{\left| \left\{ O_{I} \in Inst(C_{O}) \mid sgn\left[Agg(O_{I}, F_{j}) \right] \right\} = sgn\left[Agg(O_{i}, F_{j}) \right] \right\}}{\left| Inst(C_{O}) \right|}, \quad j = \overline{1, n}$$
(3)

Each *wadij* component gives the percentage of objects in Co that aggregate/refer in the same way as O_i objects from F_j . Two objects O_i and O_i are said to aggregate in the same way F_j if they are both either linked or not linked with objects from F_j . According to this criterion, two objects are candidates to be placed in the same fragment of Co in respect to F_j if they are both related in the same way to F_j .

3.3. Method Induced Derived Fragmentation Modeling

In the following paragraphs we model the class relationships induced by the presence of complex

methods. Given a class with complex methods C (owner) that has to be fragmented, we need to take in account, when fragmenting it, the fragmentation of classes referred by its complex methods. In order to model the method reference dependencies in the fragmentation process we need to express this type of relationships in our vector space.

We denote by $MetComplex(C) = \{m_i \mid m_i complex method of C\}$ – the set of all complex methods of class C.

Let $SetCRef(m, C) = \{C_R \mid C \ C_R, C_R \text{ is referred by method } m$ $MetComplex(C)\}$ be the set of classes referred by the complex method m of class C. For a given instance of a class C with complex methods we denote as:

Set $ORef(m, O_i, C_R) = \{O' \ r \ Inst(C_R) \mid C_R \ Set CRef(m, C), m \ Met Complex(C), O' r is referred by method m \}$ – the set of instances of class C_R , referred by the complex method m of class C.

For each pair (m_k, C_R) { m_k MetComplex(C)} $xSetCRef(m_k, C)$ we quantify the way each instance of C refers - through complex methods - instances from fragments of C_R . Given a class C_R referred by a complex method m_k of class C, and the fragments of class C_R {F1,...Fn}, we define the method-link induced object-condition vectors for derived fragmentation. For each instance O_i of C let $md_i = (md_{i1}, md_{i2}, ..., md_{in})$ be the method-link induced object-condition vector component is defined by the following formula:

$$md_{ij} = \operatorname{sgn}\left(O_i \in \operatorname{Inst}(C_R) | O_i \in F_j \cap \operatorname{SetORe} f(m_k O_i C_R)|\right), \ j = \overline{1, n}$$
 (4)

Each md_{ij} evaluates to 1 when object O_i Inst(C) refers objects from fragment F_j of class C_R and 0 otherwise. For each object O_i we obtain, for each pair (m_k, C_R) , one method-link induced objectcondition vector. We derive from it the method-link induced characteristic vector for derived fragmentation, $wmd_j=(wmi1, wmdi2, ..., wmdin)$, where:

$$wmd_{ij} = \frac{\left|\left\{O_l \in Inst(C) \mid md_{ij} = md_{ij}\right\}\right|}{Inst(C)}, \quad j = \overline{1, n} \ l = \overline{1, |Inst(C)|}$$
(5)

Each wmd_{ij} quantifies the way objects of class C refer objects from fragments of C_j through complex methods.

When modeling relationships induced by the presence of complex methods, we obtain as many

referring condition vectors (object-condition and characteristic), for each instance O_i of C, as the

number of elements of the Cartesian product $\{m_k MetComplex(C)\}$ x Set CRef (m_k, C) .

3.4.Derived fragmentation Modeling

As the number of elements in $\{m_k \ MetComplex(C)\}$ $xSetCRef(m_k, C)$ is usually large we need to use some heuristics in order to retain only the pairs with significant impact in the fragmentation. In order for a pair (m_k, C_R) to be kept it should satisfy the following combined restrictions:

(a) The number of calls to the method m_k should be significant compared to the contribution brought by all method calls made by applications running on the database.

(b) The number of instances of *C*_R referred by the method *m*_k should be significant compared to the number of instances of all classes generally referred by the applications.

The above conditions are expressed in the following formula (*significance factor*):

$$Sig(m_k, C_R) = \frac{NrCalls(m_k)}{\sum_{m_i \in MetComplex(C)} NrCalls(m_I)} \times \frac{\sum_{O_i \in bus(C)} SetORef(m_k, O_I, C_R)}{\sum_{C_p \in SetCRef(m_k)O_i \in bus(C)} SetORef(m_k, O_r, C_P)}$$
(6)

In (6) the first factor gives the ratio between the number of calls to method m_k and the number of calls of all complex methods of class C. The second factor gives the ratio between the number of C_R instances referred by m_k and the number of all objects referred by m_k . In reality the actual method parameters would normally influence the set of objects referred by the method. Even more, the set of referred objects could be as well influenced by the internal state of the object. However, tracking all the possible combinations is computationally intractable – even in simple situations. The statistical heuristic proposed in (6) is still manageable and help reducing the problem space dimensions. Usually, the fragmentation of a class C is performed in two steps: primary fragmentation, according to query conditions, and derived fragmentation, according to the fragments of the member or owner classes. We merge the two phases into one single step capturing the semantic of both primary and derived fragmentations. For this we unify the characteristic vector, the attribute-link and method-link induced characteristic vectors for each object O_i of the class C, and we obtain the extended characteristic vector. Each extended characteristic vector quantifies all the information needed for fragmentation: the conditions imposed on the object and the relationships of the object with instances of related classes, induced either by complex attributes or by complex methods.

If the class C is related with classes CA1, CA2,..., CAp by means of complex attributes, and with classes CM1, CM2, ..., CMr by means of complex methods, the extended characteristic vector wei for object Oi Inst(C) is obtained by appending the *p* attribute-link induced characteristic vectors and the $mc = |\{m_k\}|$ MetComplex(C) x SetCRef(m_k , C) method-link characteristic vectors to the characterristic vector of Oi. However, as we have already mentioned above, we are using the *significance factor* to filter out non-relevant pairs (m_k, C_R) and vectors derived from them. The significance threshold is an input parameter for the fragmentation algorithm. An appropriate significance factor (experimentally determined) would be around 0.27. The extended objectcondition vector aei for an object Oi is obtained in the same way by appending its attribute-link and method-link induced object-condition vectors to its objectcondition vector. We denote by EOCM(C) and ECVM(C) the extended objectcondition and characteristic matrices for class C.

3.5. Similarity between objects

The aim of our method is to group into a cluster those objects that are similar to one another. Similarity between objects is computed using the following metrics:

$$d_{E}(we_{i}, we_{j}) = \sqrt{\sum_{k=1}^{n} (we_{ik} - we_{jk})^{2}} \qquad \qquad d_{M}(we_{i}, we_{j}) = \sum_{k=1}^{n} we_{ik} - we_{jk}$$
(7)

Given two objects O_i and O_j , we define two similarity measures between them in (8):

$$sim_E(O_i, O_j) = 1 - \frac{d_E(we_i, we_j)}{|Inst(C)|} \qquad \qquad sim_M(O_i, O_j) = 1 - \frac{d_M(we_i, we_j)}{|Inst(C)|}$$
(8)

We use *simE* and *simM* in (8) to measure how similar two objects are. Both measures take values in [0,1] and are expressed using one of the two distances from (7). The distance functions and the

similarity measures are inversely proportional in [0,1]. As the distance between two objects increases, their similarity decreases. We should note that all characteristic vectors have positive coordinates by definition.

4. K-means centroid-based fragmentation

We apply an algorithm we have used to fragment classes with simple attributes and methods: the kmeans centroid based clustering algorithm [12]. The classical k-means algorithm takes the input parameter k and partitions a set of m objects into k clusters so that the resulting intra-cluster similarity is high but the inter-cluster similarity is low. Cluster similarity is measured in regard to the *mean* value of the objects in a cluster, which can be viewed as the cluster's *center of gravity (centroid)*. First, the kmeans algorithm randomly selects k of the objects, each of which initially represent a cluster mean or center. For each of the remaining objects, an object is assigned to the cluster to which is the most similar, based on the distance between the object and the cluster centroid. It then computes the new centroids. This process iterates until a criterion function converges. The criterion tries to make the resulting k clusters as compact and separate as possible.

Our version of the algorithm improves several aspects of the original algorithm with regard to the semantic of object fragmentation. First of all, we implement a variant where we choose as initial centroids the most

representative objects in respect with fragmentation predicates, rather than choosing them arbitrarily. At each iteration, if an object should be placed in any of several clusters (same similarity with the centroid), we choose the cluster to which the object has maximum similarity with. We also choose as criterion function the degree of compactness/homogeneity H of all clusters. For a given cluster F, this value is the difference between the maximum and minimum similarity of all pairs of objects in F.

$$H(F) = \max\{sim(a,b) \mid (a,b) \in FxF, a \neq b\} - \min\{sim(a,b) \mid (a,b) \in FxF, a \neq b\}$$
(9)

A. Darabant, A. Campan, G. Moldovan, H. Grebla - AI clustering techniques: a new approach in horizontal fragmentation of classes with complex attributes and methods in object oriented databases

```
Algorithm k-meansFrag is
Input: Class C, Inst(C) to be fragmented, the similarity function
sim:Inst(C)xInst(C) \rightarrow [0,1], n= Inst(C) |, 1<k \le m desired number of fragments,
OCM(C), CVM(C).
Output: The set of clusters F = \{F_1, ..., F_f\}, where f \le k.
Begin
   Centr={c1,...,ck}=InitialCentroids(Inst(C),OCM(C),CVM(C),k);
  F = \{F_i | F_i = \{c_i\}, c_i \in Centr, i=1..k\}; F' = \emptyset;
  // initial object allocation to clusters
  For all objects O1 do
         Fcandidates= {argmaxcentr(sim(O<sub>i</sub>, c<sub>1</sub>), l=1..k))};
         F_{u*} = \operatorname{argmax}_{sim}(sim(O_i, f_c), f_c \in F_{candidates}); F_{u*} = F_{u*} \cup \{O_i\};
   End For;
  While F'<>F and H(F)<threshold_value do
         For all FieF recalculate centroid ci;
         \mathbf{F}' = \mathbf{F};
         For all objects Oi do
            F_{candidates} = \{ argmax_{centr} (sim(O_f, c_1), l=1..k) ) \}; (i)
            F_{us} = \operatorname{argmax}_{sin}(sim(O_i, F_c), F_c \in F_{candidates});
                                                            (ii)
            F'_{v}=F'_{v}-\{O_{i}\}, where O_{i}\in F'_{v};
            F'_{u*} = F'_{u*} \cup \{O_i\};
            F'=F'-{F'1| F'1=0}; // eliminate empty clusters
         End For;
  End While;
End.
Function InitialCentroids(Inst(C),OCM(C),CVM(C),k) is
Begin
  Centr=0; n=|Pred(C)|;
  For i=1 to k do
         c1-argmin[dR(OCM(O2),u1)], O2@Centr, i≤n; (iii)
         ci=argmin(sim(Oj,Centr)), Oj∉Centr, i>n; (iv)
         Centr=Centr∪{c<sub>i</sub>};
   End for;
   Return Centr;
End Function;
```

```
119
```

Function *InitialCentroids* chooses the initial centroids as described above. In line (iii) u_i is the identity vector of degree *i*, which has 1 only on the ith position and 0 on the other positions. Each u_i represents the corresponding predicate from Pred(C). Line (iii) chooses as centroid the closest object to u_i, i.e. the most representative object for that predicate. We note that we can choose this way as many centroids as the number of predicates in Pred(C). If we need more clusters than |Pred(C)|, we choose as their initial centroids the objects most dissimilar to the already chosen centroids (line (iv)). We try this way to minimize the impact of "losing" clusters in the following iterations. This occurs when all objects in a cluster relocate to other clusters because the initial centroid is not semantically representative to our set of predicates.

We use in lines (i) and (ii) the similarity of an object O_i with a cluster Fc, defined as (the average

similarity with all objects of the cluster):

$$sim(O_i, F_c) = \frac{\sum_{a \in F_i} sim(O_i, a)}{|F_c|}$$
(10)

5. Results and evaluation

In this section we illustrate the experimental results obtained by applying our fragmentation scheme on a test object database. Given a set of queries, we first obtain the horizontal fragments for the classes in the database; afterwards we evaluate the quality and performance of the fragmentation results. The problem with the evaluation method is that it is difficult to quantify a fragmentation result without allocating the fragments to the nodes of a distributed system. On the other side, the allocation problem must be solved in order to be able to evaluate the fragmentation. As resolving the allocation problem in the general case is not a trivial task, we need a simplified allocation model, yet a valid one. Our solution is to consider a distributed system running database applications (queries). Some of the nodes are part of the distributed object oriented SGBD as well. They hold fragments of the database and a database engine. All applications run with different frequencies on different nodes of the system. We chose to allocate each fragment on the node where is most needed (accessed).

Another issue that might affect the results is the fact that the order in which classes are fragmented is significant as it captures the semantic of query path expressions into the fragmentation process [13]. It might be possible to

obtain better results by using a different order for fragmenting classes. We do not handle here the ordering problem, but we address it in [13].

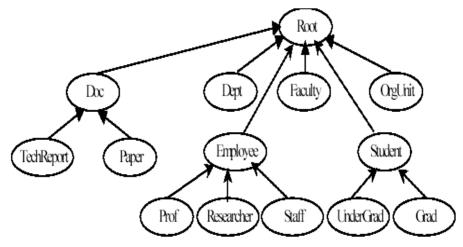


Figure 1 The database class hierarchy

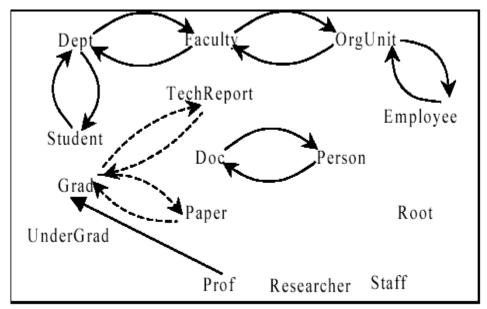


Figure 2 The database aggregation/association graph

The sample object database represents a reduced university database. The inheritance hierarchy is given in Figure 1 and a trimmed down version of the aggregation/association graph is shown in Figure 2. The queries running on the classes of the database are given bellow:

```
g1 = (Grad, Faculty.Dept.Student, Grad.Supervisor.OrgUnit.Name in ("ProgrMeth",
"InfSyst") )
q2 = (UnderGrad, Faculty.Dept.Student, UnderGrad.Dept.Name like "CS%" and
UnderGrad.Grade between 7 and 10)
q, = (UnderGrad, Faculty.Dept.Student, (UnderGrad.Dept.Name like *Math% or
UnderGrad.Dept.Name like "CS%") and UnderGrad.Age()>=24 )
q4 = (Researcher, Doc.Person, Researcher.count(Reasercher.doc) ≥2)
q, = (Prof, Faculty.OrgUnit.Employee, Prof.OrgUnit.Name in ("ProgrMeth", "InfSyst")
and Prof.salary>=40000 )
qs = (Prof, Doc.Person., Prof.Paper.Publisher in (*IEEE*
                                                                      *ACM*) and
Prof.Position="prof"]
q, = (TechReport, Doc, TechReport.year>1999)
qs = [Set(Student.Dept), Person, Student.Grade<5)
qs = [Employee, Person, Employee.salary>35000]
g10 = (Grad, Person, Grad.count(Grad.Paper)>=1)
q11 = (Student, Person, Student.Dept.Name like *CS**)
g12 = (Student, Person, Student.Dept.Name like *Math%*)
q12 = (Staff, Person, Staff.salary>12000)
g<sub>34</sub> = [Person, Person, Person.Age()>30]
```

In Figure 2 the links between Doc and Person should be inherited by all subclasses of Person and Doc. This is graphically represented in the figure by the dotted arrows. Similar inherited links are present for other classes in this graph (links not represented here). The motivation for aggregation/association inheritance is presented in [13].

For measuring the fragmentation quality we determine the cost of remote accesses combined with the cost of local irrelevant accesses to each fragment. Remote accesses are made by applications running on a given node and accessing objects that are not stored on that node. Local irrelevant accesses are given by local processing incurred when a query accesses a fragment. Each access to a fragment implies a scan to determine objects that satisfy a condition. Irrelevant local access measure the number of local accesses to objects that will not be returned by the query. Intuitively, we want that each fragment be as compact as possible and contain as much as possible only objects accessed by queries running on the fragment's node. We use the following measure for calculating the fragmentation quality:

$$PE(C) = EM^2 + ER^2 \tag{11}$$

$$EM^{2}(C) = \sum_{i=1}^{M} \sum_{t=1}^{T} freq_{is}^{2} * \left| Acc_{it} \right| * \left(1 - \frac{\left| Acc_{it} \right|}{\left| F_{i} \right|} \right) \quad ER^{2}(C) = \sum_{t=1}^{T} \min \left\{ \sum_{s=1}^{S} \sum_{i=1}^{M} freq_{is}^{2} * \left| Acc_{it} \right| * \frac{\left| Acc_{it} \right|}{\left| F_{i} \right|} \right\}$$
(12)

The EM term calculates the local irrelevant access cost for all fragments of a class. ER calculates the remote relevant access cost for all fragments of a class. Accit represents the set of objects accessed by query t from fragment F_i . freq_{ts} is the frequency of query t running on site s. In (10) s is the site where Fi is located, while in (11) s is any site not containing Fi. M is the number of clusters for class C, T is the number of queries and S is the number of sites [12].

The fragmentation is better when the local irrelevant costs and the remote relevant access costs are smaller. Each term of *PE* calculates in fact the average square error of these factors. Globally, *PE* measures how well fragments fit the object sets requested by queries.

Using the given query access frequency, the fragments above are allocated to 4 distributed sites. Query frequency at sites is presented in TABLE 1.

Freq (q, s)	S1	S2	S 3	S4
q1	0	10	5	20
q2	0	10	5	25
q3	20	0	15	10
q4	15	10	5	0
q5	25	20	0	20
q6	30	0	20	10
q7	30	25	0	10
q8	10	0	0	10
q9	20	20	10	0
q10	15	25	0	0
q11	5	10	5	0
q12	0	0	0	10
q13	15	0	0	5
q14	20	5	0	0

TABLE 1. Access Frequencies of gueries at distributed sites

We qualitatively compare the results of our fragmentation method with a centralized and a full

replicated database in Figure 3. The centralized version of the database is allocated to node S1, while in the replicated case each node holds a copy of the entire database. It can be seen that our fragmented database obtains smaller *PE* costs, with both measures, than the centralized and full replicated database. The full replicated case obtains the worst costs as the irrelevant access cost explodes in this case. Even though remote accesses tend to zero in the replicated case, the local irrelevant accesses increase considerably as each node holds an entire copy of the database, thus many irrelevant objects for each query. In reality, the full replicated case performs well only when there are no updates to the database. The Manhattan similarity measure applied on *OCM* obtains the best results, followed by Manhattan similarity applied on characteristic vectors and by the Euclid measure at last.

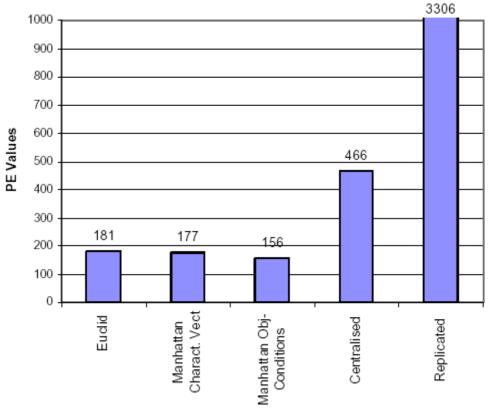


Figure 3 Comparative *PE* values for our fragmentation method, centralised and replicated database

124

A. Darabant, A. Campan, G. Moldovan, H. Grebla - AI clustering techniques: a new approach in horizontal fragmentation of classes with complex attributes and methods in object oriented databases

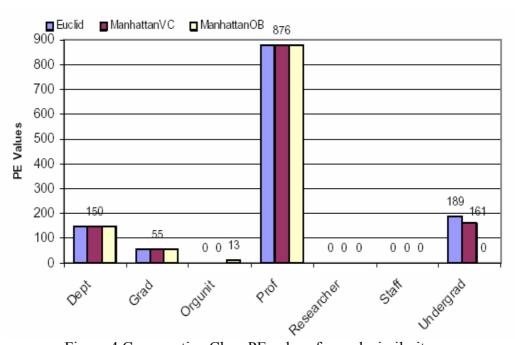


Figure 4 Comparative Class PE values for each similarity measure

In Figure 4 we present the PE costs induced on each fragmented class with each method. Here it can be seen that the Manhattan and Euclid measures behave approximately the same on all classes except *Undergrad*. In our example, classes have been fragmented in the order they appear in Figure 4, from left to right, Undergrad being the last fragmented class. Even if PE scores for other classes are approximately the same – the resulting fragments are not identical for different similarity measures. This leads to the fact that when fragmenting Undergrad, the resulting fragments are influenced by the fragmentation of the related classes. Manhattan applied on OCM does the best fragmentation on the intermediate (related) classes, which leads to a better score when the last class (Undergrad) is fragmented.

Finally in Figure 5 we compare the results of the same fragmentation algorithm in two cases: when complex class relationships are considered and when complex class relationships are ignored, i.e primary only fragmentation. The *P*-*Euclid*, *P*-*Manhattan Charact. Vect.* and *P*-*Manhattan Obj. Conditions* denote the primary only versions of the fragmentation algorithm.

A. Darabant, A. Campan, G. Moldovan, H. Grebla - AI clustering techniques: a new approach in horizontal fragmentation of classes with complex attributes and methods in object oriented databases

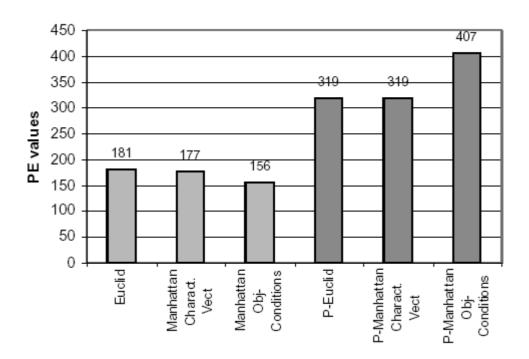


Figure 5 Comparative *PE* values for primary only fragmentation and our complex fragmentation method (primary + derived fragmentation)

It can be seen that the fact of considering the complex class relationships improves quality. All similarity measures in this case behave better than the best case of the fragmentation without derived fragmentation.

6. Conclusions and future work

We proposed in this paper a new horizontal fragmentation method for object oriented distributed databases. Our method takes into account all complex relationships between classes: aggregations, associations, and links induced by complex methods. Primary and derived fragmentations are modeled together and are performed in a single step. This reduces the complexity of our technique compared to traditional approaches that perform primary and derived fragmentation in two distinct steps, processing twice the entire database.

We have shown that taking complex relationships into account significantly improves fragmentation quality as opposed to methods considering only primary fragmentation. The order in which classes are fragmented is important as class relationships may induce mutual transitive

class dependencies. There is always a fragmentation order that produces better results than the average of all other orders. We proposed an algorithm for determining the fragmentation order in [13].

We aim to find new ways of expressing inter-class relationships and compare their results and impact in the fragmentation process.

References:

[1] Karlapalem, K., Navathe, S.B., Morsi, M.M.A. – "Issues in distribution design of objectoriented databases". In M. Tamer Ozsu, U. Dayal, P. Valduriez, editors, *Distributed Object Management*, pp 148-164, Morgan Kaufmann Publishers, 1994.

[2] Ezeife, C.I., Barker, K. – "A Comprehensive Approach to Horizontal Class Fragmentation in a Distributed Object Based System", *International Journal of Distributed and Parallel Databases*, 3(3), pp 247-272, 1995.

[3] Han, J., Kamber, M., *Data Mining: Concepts and Techniques*, The Morgan Kaufmann Series in Data Management Systems, 2000.

[4] Karlapalem, K., Li, Q. – "Partitioning Schemes for Object-Oriented Databases", *In Proceedings of the Fifth International Workshop on Research Issues in Data Engineering-Distributed Object Management*, pp 42–49, Taiwan, 1995.

[5] Karlapalem, K., Li, Q., Vieweg, S. – "Method Induced Partitioning Schemes in Object-Oriented Databases", *In Proceedings of the 16th Int. Conf. on Distributed Computing System* (ICDCS'96), pp 377–384, Hong Kong, 1996.

[6] Ravat, S. – "La fragmentation d'un schema conceptuel oriente objet", *In Ingenierie des systemes d'informaton* (ISI), 4(2), pp 161–193, 1996.

[7] Ezeife, C.I., Barker, K. – "Horizontal Class Fragmentation for Advanced-Object Modes in a Distributed Object-Based System", *In the Proceedings of the 9th International Symposium on Computer and Information Sciences*, Antalya, Turkey, pp 25-32, 1994.

[8] Bertino, E., Martino, L. – *Object-Oriented Database Systems; Concepts and Architectures*, Addison-Wesley, 1993.

[9] Bellatreche, L., Karlapalem, K., Simonet, A. – "Horizontal Class Partitioning in Object-Oriented Databases", *In Lecture Notes in Computer Science*, volume 1308, pp 58–67, Toulouse, France, 1997.

[10] Savonnet, M. et. al. – "Using Structural Schema Information as Heuristics for Horizontal Fragmentation of Object Classes in Distributed OODB", *In Proc IX Int. Conf. on Parallel and Distributed Computing Systems*, France, pp 732-737, 1996.

[11] Baiao, F., Mattoso, M. – "A Mixed Fragmentation Algorithm for Distributed Object Oriented Databases", *In Proc. Of the 9th Int. Conf. on Computing Information*, Canada, pp 141-148, 1998.

[12] A. S. Darabant, A. Campan - Semi-supervised learning techniques: kmeans clustering in OODB Fragmentation, *IEEE International Conference on Computational Cybernetics ICCC* 2004, Vienna University of Technology, Austria, August 30 - September 1, 2004 (to appear).

[13] Darabant, A.S, Campan, A. – "Optimal Class Fragmentation Ordering in Object Oriented Databases", *In Studia Universitatis Babes Bolyai Informatica*, Volume XLIX, Number 1 (2004), to appear, 2004.

Authors:

Sergiu Adrian Darabant - Babes-Bolyai University Cluj Napoca, Romania, Email address: dadi@cs.ubbcluj.ro

Grigor Moldovan - Babes-Bolyai University Cluj Napoca, Romania, E-mail address: moldovan@cs.ubbcluj.ro

Alina Campan- Babes-Bolyai University Cluj Napoca, Romania, E-mail address: acampan@cs.ubbcluj.ro

Horea Adrian Grebla - Babes-Bolyai University Cluj Napoca, Romania, E-mail address: horea@cs.ubbcluj.ro